



## Ministry for Local Government Urban Development Housing and Environment

# ANNUAL REPORT 2010

#### **TABLE OF CONTENTS**

- 1. LETTER TO THE MINISTER
- 2. STATEMENT BY ACTING PERMANENT SECRETARY
- 3. ORGANIZATION STRUCTURE
- 4. OVERVIEW
- 5. ROLES & RESPONSIBILITIES
- 6. STRATEGIC PRIOTIY AREAS
- 7. AGENCY OUTPUT AND PERFORMANCE TARGETS
- 8. REPORT ON PERFORMANCE

#### **Department of Local Government**

- Department of Town and Country Planning
- Department of Housing
- Department of Environment
- Corporate Services Division
- 9. REPORT ON DONOR AGENCIES
- 10. APPENDICES
- 11. FINANCIAL STATEMENT

#### **ACRONYMS**

3R Reduce Reuse Recycle

CBD Convention on Biological Diversity
CDL Container Deposit Legislations

CFC Chlorofluorocarbons

CITES Convention on International Trade of Endangered Species of Flora and Faunc

COP Convention of the Parties

DLG Department of Local Government
DOE Department of Environment
DOH Department of Housing

DTCP Department of Town and Country Planning

EIA Environment Impact Assessment
EMA Environment Management Act
EPS Endangered and Protected Species

EU European Union

FLGA Fiji Local Government Association

FMIS Financial Management Information System

FPD Forward Planning Division

HA Housing Authority

HTSC Housing Technical Sub Committee ICM Integrated Coastal Management

JICA Japan International Cooperation Agency

J-PRISM Japanese Technical Cooperation for Promotion of Regional Initiative on Solid

**Waste Management in Pacific Island Countries** 

MLGUDHE Ministry of Local Government Urban Development Housing and Environment

NBSAP National Biodiversity Strategy and Action Plan

NDF Non- Detrimental Finding
NEC National Environment Council

NFA National Fire Authority
NRI Natural Resource Inventory
ODS Ozone Depleting Substances
OHS Occupational Health and Safety
PAC Protected Areas Committee

POWPA Program of Works on Protected Areas

PRB Public Rental Board
PSC Public Service Comm

PSC Public Service Commission

UNDP United Nation Development Program
UPAP Urban Policy Action Plan

USP University of the South Pacific

#### 1. LETTER TO THE MINISTER

#### Colonel Samuela Saumatua

Minister for Local Government, Urban Development, Housing and Environment Fiji Football Association Building SUVA

#### Dear Minister,

I am pleased to present the Annual Report for the Ministry for Local Government, Urbar Development, Housing and Environment for the financial years ending 31st December, 2010.

This report is produced in accordance with the public service reporting requirements in particular the Financial Management Act 2004.

Yours sincerely,

Laufer

Taina Tagicakibau

Permanent Secretary for Local Government, Urban Development, Housing & Environment

#### 2. FOREWORD BY ACTING PERMANENT SECRETARY



The Ministry 2010 working year was a challenging one. Despite these challenges, the Ministry managed to deliver its key deliverables to the Prime Minister under its agency targeted outcomes. These are:

- 1. Improved local governance.
- 2. Greater human security for all human dwellers.
- 3. Improving facilitation of land development approval.
- 4. Improving living conditions of squatter settlement communities and low income urban families.
- 5. Sustainable use, management and protection of the environment.

The five targeted outcome was part of the Urban Policy Action Plan that was approved by Cabinet on 13<sup>th</sup> February, 2007 with its three pronged aims of economic growth, spatial equity and poverty reduction.

With these objectives in mind, and in the absence of UPAP Implementation Action Plan, the Ministry still managed to continue to implement part of the policy as reported in the Annual Report. This includes the capacity building of local government in financial management, leadership, strategic and corporate planning, and promotion of private, public partnership on infrastructure & investment project through Challenge Fund.

The Ministry prepared three strategic planning documents for Vuda, Navua and Lovu for the proper coordination of development within urban areas. It also facilitated the 28% increase in subdivision of land approval consisting of 1,254.33 hectares of land for residential, commercial and agriculture, 70 % of the approved building development for residential and commercial development to cater for increasing demand for housing, investment and employment opportunities.

Furthermore the Ministry also facilitated the completion of one squatter settlement project and six settlement upgrading project reaching 90 % practical completion. This is to improve the living conditions of squatter settlement communities and low income urban families.

The Department of Environment continued well in its programs that under regional and international convention and treaties. With the enforcement of the Environmental Management Act, Environment Protected Species Act, they continue to carry out environment enforcement, compliance and awareness to ensure the sustainable environment is maintained.

The Ministry has experienced challenges that it faced during the year and noted the areas for improvement and it looks forward to another year of hard dedicated service to deliver the corporate target.

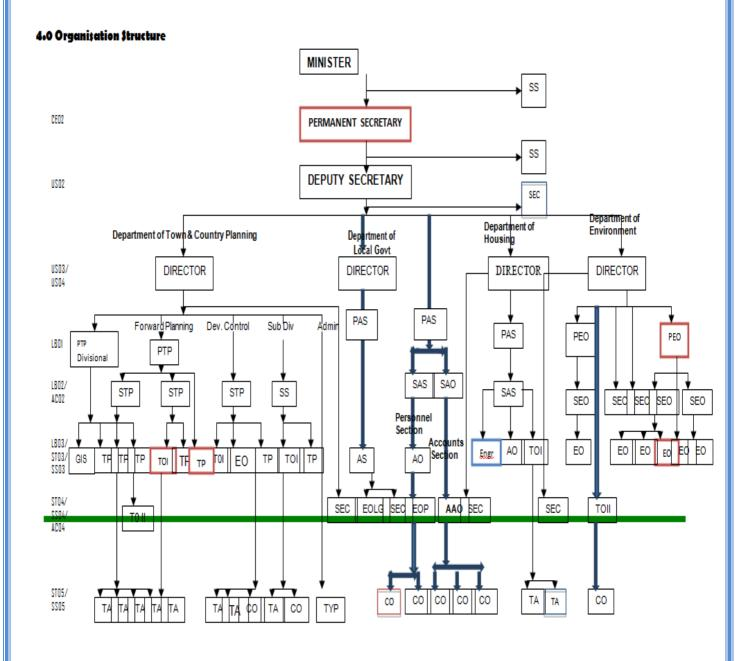
Finally I take this opportunity to thank all the staff for their support and contribution in the year 2006 and look forward to a better concerted team work in 2010.



Mrs. Taina Tagicakibau

Acting Permanent Secretary for Local Government, Urban Development, Housing and Environment

#### 3. ORGANIZATION STRUCTURE



#### Vision

Empowered and inclusive communities through innovative sustainable urban and environmental planning and management

#### Mission

To contribute to Fiji's economic growth, improve living standards and spatial equity in an environmentally sustainable manner by invigorating leadership and service delivery in partnership with stakeholders.

#### **Values**

- Innovative Leadership
- Accountability and

Transparency

- Integrity and Honesty
- Respect and Fairness
- Human rights and Responsibility

- Customer Focus
- Environmental Sustainability
- Teamwork and Commitment
- Flexibility
- Civic pride
- Safety and Security

#### MINISTRY OUTPUTS AND OUTPUT PERFORMANCE TARGETS

Table 1: Ministry's	Output; with	<b>Government 1</b>	<b>Cargeted Outcomes</b>
---------------------	--------------	---------------------	--------------------------

	Targeted Outcomes	Output;
1.0lmpr	oved Local Governance	Portfolio Leadership, Policy Advice and Secretariat Support     Local Governance Administration & Reforms
2.0 humo	Greater Human Security for all an dwellers	•Implementation of Urban Policy Action Plan
3.0 in La	Improved Facilitating approval nd Development	Compliance and Monitoring – Urban and Regional Environmental Planning
	Improving Living Conditions of itter Settlement Communities and ncome urban families	<ul> <li>Upgrading proper service settlements.</li> <li>Legalizing Land Ownership and secure tenures</li> <li>Community empowering and participation</li> </ul>
5.0 and p	Sustainable use, management protection of the environment.	<ul> <li>Enforcement and Awareness of the following legislations (EPS Act; EMA 2005; ODS Act; Litter Promulgation)</li> <li>Environmental Awareness,</li> <li>Implementation of National and International Policies and Programmes.</li> </ul>

Source: [MLG, UD,H&E 2009.

#### ROLES AND RESPONSIBILITIES OF THE MINISTRY

The Ministry is responsible for the formulation and implementation of Local Government, Urban Planning& Management, Housing and Environment policies. It also administers and monitors Government, Donor and Development Partner funded projects. It also responsible for monitoring the function of Housing Authority, Public Rental Board, Housing Assistance Relief Trust, National Fire Authority of Fiji and the Municipal Councils. The specific responsibilities include:

- Corporate Services Implementation of policy decisions for the overall administration of the Ministry's budgeting, planning, financial and accounting control and managing human resources.
- Local Government Monitor the performance of local government and National Fire Authority by providing advice to the Minister in terms of the Local Government Act Cap. 125 and National Fire Act (1995) and support services through the Permanent Secretary.
- 3. **Department of Town & Country Planning** Overall administration, planning and regulating of land use in Fiji through the Town Planning Act Cap. 139 and Subdivision of Land Act Cap. 140.
- Department of Housing Formulate and implement housing policy, carry out Squatter Settlement Upgrading Project and administer and monitor Government Grants for Public and Social Housing.
- 5. Department of Environment Formulate, coordinate and monitor the implementation of Fiji's national environmental policies, programs and legislations to ensure sustainable environment in accordance with the Ozone Depletion Substances Act 1998, Endangered and Protected Species Act 2002, Environmental Management Act 2005 and Litter Promulgation Decree 2008.

#### Ministerial Responsibility

The Minister for Local Government, Urban Development, Housing and Environment is responsible for the Ministry.

#### Senior Management

Senior Management of the Ministry consists of:

- Permanent Secretary for Local Government, Urban Development, Housing and Environment; and the
- Deputy Secretary for Local Government, Urban Development, Housing and Environment

#### Organizational Structure [4 Departments]

- Department of Local Government has two (2) divisions. [Policy Division and Compliance & Monitoring Division]
- Department of Town and Country Planning has three divisions [Development Control Section, Subdivision of Land Act and Forward Planning Section].
- Department of Housing has three divisions; Policy Unit, Capital and Engineering and Government Grant Administration and Monitoring].
- Department of Environment has six [6] divisions [Resource Management Unit, National Biodiversity Strategy and Action Plan, Ramsar, Climate Change, Ozone Depleting Substance, Environmental Management Unit and Waste Unit.

#### MINISTRY PERFORMANCE

The performance of the Ministry of Local Government, Urban Development, Housing and Environment is summarized in the organization structure involving four [4] Departments and their respective outputs:

#### **Department of Local Government**

- a. Portfolio Leadership and Advise.
- b. Delivery an improved System of Local Government.

#### **Department of Town and Country Planning**

- a. Portfolio Leadership and Advise.
- b. Licensing, Compliance & Monitoring –Urban and Rural Planning.

#### **Department of Environment**

- a. Portfolio Leadership and Advise.
- b. Develop, coordinate and monitor the implementation of Fiji's national and international environmental policies and programme and enforcement of environmental legislations.

#### Department of Housing

- a. Portfolio Leadership and Advise.
- b. Housing, Squatter Settlement Upgrading/ Resettlement and Management

#### **DEPARTMENT OF LOCAL GOVERNMENT**

#### **FUNCTION**

The Department of Local Government is responsible for formulating and implementing local government policies and monitors the delivery of an improved system of local government for the twelve (12) municipalities through its five (5) Strategic Priority Areas areas. The five Strategic Priority Areas areas.

- Implementation of Urban Policy Action Plan
- Efficient and cost effective management and operation of municipal councils
- Capacity building and good local governance and democracy
- Forging Strategic Partnerships through cost efficient utilization to Challenge Fund for municipal development
- Enhanced performance of the National Fire Authority

#### **MAJOR ACHIEVEMENTS**

## Implementation of Part of Urban Policy Action Plan (UPAP)

The Department of Local Government, in 2010 implemented two components of the Urban Policy Action Plan; namely the establishment of a Challenge Fund and facilitation of Capacity Building Programmes for municipal councils. The main objective of the Challenge fund was to assist councils in infrastructure developments within municipal council's boundaries.

The following are Capital Projects completed through funds that were issued in 2009 as shown in Table 2.

Table 2: Detail Breakdown of the Challenge Fund

Town	Project	Costs			
Labasa Town	Completed the upgrading of footpath along Nasekula Road	\$35,000			
Savuşavu Town	Completed the house road upgrading at Nagere	\$35,000			
Nausori Town	240 Street Lights were installed in the Nakasi and Naulu area.	\$24,990			
Tavua Town	Completion of Infrastructure upgrading, Market Circular Road and Nasivi.	\$27,298.00			

Source: DLG 2010

## Declaration of a new township - Rakiraki Town:

The proposal to declare Rakiraki as a Town began in the 1930's when native land across the road from Rakiraki village was subdivided as the main town center. This proposal did not materialize as business entrepreneurs opted to set up in Vaileka Center. In 1957 to early 1970's the proposal was relooked at but did not materialized. It was again re-activated in 1992 when requested by the Ra Rural Local Authority. Project did not eventuate due to strong objections. Following the

Prime Minister's Commodore Voreqe Bainimarama visit to the Ra District in February 2010, the Department commenced work to declare Rakiraki a Townshsip.

Rakiraki was declared a township on 1st July 2010.





Prime Minister Commodore Voreqe Bainimarama signing the Visitors Book for the newly declared Rakiraki Town



Ministry Staff marching through Rakiraki Town

#### Efficient and Cost Effective Management and Operation of Municipal Councils

The Department of Local Government endorsed 144 council's monthly capital reports, 12 Council's Financial Reports and considered 93 complaints. Furthermore, it facilitated Suva, Lautoka, Nadi, Sigatoka Ba, Lami and Nausori to fully adopt the Accrual Accounting System. Savusavu, Labasa and Levuka are still using cash accounting.

The Department also organized the training on the delegation of powers of the Director of Town and Country Planning powers to municipal councils in the Central, Western, Eastern and Northern division.

Amongst other functions, the department also monitors the collection of town rates by councils. The main objective of monitoring rate collections is to ensure that councils are financially stable and is able to provide for the need of rate payers within urban centers.

Details of rate collections by individual councils are highlighted in the Table 3 below.

## Table 3: Town Councils Rate Collections

	Rate in	Current	Total
	Arrears	Rate	Rate[%]
	[%]	[%]	
Ва	27	74	48
Labasa	13	72	33
Lami	19	76	41
Lautoka	19	67	30
Levuka	21	62	46
Nadi	16	73	40
Nausori	24	52	32
Savusavu	23	52	32
Sigatoka	6	97	58
Suva	23	89.	56
Τανμα	36	93	79

Source: DLG [2010]

#### Forging Strategic Partnerships

The Department of Local Government facilitated the joint venture of Labasa Town Council with the Gurubachan Singh Memorial Trust on a Public Private Partnership (PPP) for a term of 25 years to lease out the swimming pool premises.

The Gurubachan Singh Memorial Trust will be responsible for the maintenance and the operation of the swimming pool for the next 25 years and will be paying council \$1000.00 per annum.

## **Enhanced Performance of the National Fire Authority**

The Department monitors National Fire Authority's (NFA) performance by providing effective guidance through regular attendance to all NFA Board and Sub-Committee Meetings, timely disbursement of NFA's quarterly grants.

New Nadi Fire Station: The National Fire Authority Fire Station was previously located in a rented building owned by Nadi Town Council. NFA purchased a property on Nadi link Road where the new fire station is built.

The station, fully owned by the NFA was opened by the Minister Col. Saumatua on  $22^{nd}$  January 2010.

New Rakiraki Fire Station: to complement the recent official declaration of Rakiraki Town as a new Municipality, the new station was opened by NFA's line Minister Colonel Samuela Saumatua on 24 July 2010

Fire Safety Curriculum to Primary Schools: The Teachers Handbook and Pupils Activity Book was trialed and approved by the Ministry of Education Curriculum Development Unit which will see the teaching of fire safety as part of the Health Science Curriculum to pupils from class 1 to 8 in all primary schools commencing in year 2011.

## **Expansion of NFA's emergency Role:** NFA's role now includes the provision of emergency ambulance services after the signing of MOU with Ministry of Health on 23 September 2010.

#### **DEPARTMENT OF TOWN & COUNTRY PLANNING**

#### **FUNCTION**

The Department of Town and Country Planning is responsible for the overall administration, planning and regulating of land use in Fiji through the Town Planning Act Cap. 139 and the Subdivision of Land Act Cap: 140. The key functions of DTCP are:

- Approve planning schemes and the amendments
- Determine and decide conditional developments and relaxation on development requirements in approved town planning scheme areas.
- Determine development applications in Town Planning Areas which do not have approved Town Planning Schemes
- Determine and decide applications on subdivision of land

#### REZONING

The Forward Planning Division processed and approved 191 rezoning applications. Out of the 191 rezoning applications; 58 % were received for the Western Division, 28 % in Central and 14 % in Northern Division. Table 5 showed the breakdown of rezoning applications by Divisions.

Table 5: Summary of Rezoning

	Central	Western	Northern /Eastern	Total
Total Received	77	93	21	191
Decided	81	99	11	191
Deferred	15	32	8	55
Fees	\$10,13 2.10	\$13,4 69.6 4	\$3,120.00	\$2 6,7 22. 32
Unpaid Fees	\$2,152	\$2,4 00	\$1.135	\$5, 68 7

ource: DTCP [2010]

U\$E\$	CENTR AL	WESTER N	NORTHERN	EASTERN	TOTAL
Residential	474	331	41	0	846
Commercial	23	141	0	0	37
Industrial	16	14	2	0	32
Civic-Community	2	3	5	0	10
Special Use (Hotel & Others)	23	50	7	23	103
Open Space	6	6	2	0	14
Agriculture	22	17	5	0	44
Subsistence/Agricultu re	35	17	5	0	14
Road	13	21	7	0	39
Other Uses	- 11	12	7	0	30
TOTAL	625	485	106	23	1239

#### **Major Rezoning**

The Forward Planning Division received fifty one [51] major rezoning proposals in 2010, of which 50% are Special Use Hotel and Civic constitute and remaining 50% consist of other development constitute other 50 %The breakdown of major rezoning is illustrated in the .

Table 5.0 Major Rezoning by Division.

REZONING/ DIVISION	C		N& E	TOTAL
Residential	3	2	0	5
Commercial	3	2	0	5
Industrial	2	2	0	4

- Prepare or Revise town planning schemes at the request of the local authorities
- Offer physical planning advice to the overall decision making process of government and private sector.

#### **Forward planning**

The Forward Planning Division prepare, revise and amend town planning schemes, prepare local advisory plans of potential growth areas, determine rezoning proposals from rural town planning areas, consider foreshore development proposals and make appropriate recommendations, provide planning advice to town councils, rural local authorities, government authorities and statutory bodies, stakeholders, private sector, the public and internally to

#### Foreshore Applications

The Department plays an integral role in the issuance of foreshore lease by the Minister for Lands and Mineral Resources, who through its Director of Lands forwards applications for comments and planning advice.

The interest in aquaculture, particularly prawn-farming is encouraged as it creates a sense of balance between economic activities and minimal reduction to mangrove habitats and sustainability. Table 6 shows the number of Foreshore Application.

Table 6: Foreshore Source: Application 2010.

	Central	Western	Northern /Eastern	Total
Received	0	4	4	8
Approved	2	0	1	3
Refused	2	0	0	2
Total	4	4	5	13
DTCP [2010]				

#### Strategic Planning Projects

The Forward Planning Division [FPD] prepared the Vuda Regional Plan, Navua Centre Plan, Naqara—Waiyevo and Lovu Local Areas Advisory Plan.

As compared to the 2008 achievement, the division completed two [2] ongoing strategic plans and two [2] new plans.

## Scheme Amendments and Rural Rezoning

The Forward Planning Division processed and approved 186 rezoning applications. Out of the 186 rezoning applications; 83 residential, 37 commercial, 25 civic community development, 24 special used Industrial and 12 others.

As compared to the 2008 rezoning statistics, the FPD received and approved 142 rezoning applications, there is an increase in 30 % of the rezoning application, and ranking of major development is similar to 2009. The slight increase in residential, commercial, industrial special use [hotel] and other

both Subdivision and Development Control Sections.

#### **MAJOR ACHIEVEMENTS**

The Forward Planning Division prepared the Nausori Extension Town Planning Scheme, Navua Centre Plan and Naqara –Waiyevo Local Areas Advisory Plan.

Table 4 Strategic Planning Documents


Strategic Planning	\$tatus			
Nausori Extension Town Planning Scheme,	Preliminary meeting with council and 1 <sup>st</sup> brainstorming workshop			
Navua Centre Plan, Plan	Approved on 23/11/and distributed to stakeholders			
Naqara -Waiyevo Local Areas Advisory	First draft verified by A/PTP and reviewed by DTCP			

Source: DTCP [2010]

#### Scheme Amendment; and Rural

uses showed investor confidence and more investment and employment creation at national, regional and local level.

Figure 1: Rezoning Approvals



The above bar graph showed that there is an increase in residential, commercial, industrial and special use [hotel] and decrease in special use [other].

Table 2: No. of Application; Approved Per Division

REZONIN G/ DIVISION	CENTRAL	WESTERN	NORTHER N & EASETERN	TOTAL
Residential	9	74	0	83
Commercial	7	29	1	37
Industrial	3	6	0	9
Civic-Community	6	18	1	25
Special Use – Hotel	4	15	5	24
Others	4	8	0	12
TOTAL	3	15	7	18

Source: DTCP [2009]

#### **Major Rezoning**

The Forward Planning Division received fifty one [51] major rezoning proposals in 2010, of which 50% are Special Use Hotel and Civic constitute and remaining 50% consist of other development constitute other 50 %The breakdown of major rezoning is illustrated in the .

Table 5.0 Major Rezoning by Division

REZONING/ DIVISION	u	3	N& E	TOTAL
Residential	3	2	0	5
Commercial	3	2	0	5

TOTAL	23	26	2	51
Others	3	4	0	7
Special Use – Hotel	6	9	1	16
Civic- Community	6	7	1	14
Industrial	2	2	0	4

ource: DTCP [2010]

#### Foreshore Applications

The Department plays an integral role in the issuance of foreshore lease by the Minister for Lands and Mineral Resources, who through its Director of Lands forwards applications for comments and planning advice.

The interest in aquaculture, particularly prawn-farming is encouraged as it creates a sense of balance between economic activities and minimal reduction to mangrove habitats and sustainability. Table 6 shows the number of Foreshore Application.

Table 6: Foreshore Application 2010.

	Central	Western	Northern /Eastern	Total
Received	0	4	4	8
Approved	2	0	1	3
Refused	2	0	0	2
Total	4	4	5	13
farmer DYCE	[acte]			

#### **\$UBDIVI\$ION OF LAND**

The Subdivision of Land Division is responsibilities for processing of subdivision of land applications, approval of engineering plans, and clearance of survey plans and provides advice to land developers & consultants on land subdivision matters.

Applications for the subdivision of land are considered from all parts of Fiji except for the cities of Suva and Lautoka who operate under their own Subdivision of Land By-Laws. Through the Subdivision of Land Act and Town Planning Act General Order (1971), the department ensures regulating and coordinating of land development with parcels of land created and security is ensured when completing the subdivision of land process.

#### **Major Achievements**

The Subdivision of Land Division received 1239 subdivision of land applications in 2010. The breakdown of subdivision application is on Table 7. Majority of subdivision proposed were for tourism and agricultural purpose.

Total 7: Number of Subdivision of Land Application

Total 7: Number of Subdivision of Land Applications					
USES	CENTRAL	WESTERN	NORTHERN	EASTERN	TOTAL
Residential	474	331	41	0	846
Commercial	23	141	0	0	37
Industrial	16	14	2	0	32
Civic-Community	2	3	5	0	10
Special Use (Hotel & Others)	23	50	7	23	103
Open Space	6	6	2	0	14
Agriculture	22	17	5	0	44 \$
Subsistence/Agric ulture	35	17	5	0	14
Road	13	21	7	0	39
Other Uses	11	12	7	0	30

#### Survey Plans

The Subdivision of Land Division received 191 survey plans and cleared 201 for final approval. Majority of these were for tourism and agricultural purposes.

#### **Engineering Plans**

The Subdivision of Land Division received 123 engineering plans and 345 were approved after having consulted the infrastructure authorities. The majority of these engineering plans were notably for tourism and residential subdivision.

**DEVELOPMENT CONTROL** The Section processes application for developments in constituted town planning areas without approved planning schemes. It also considers and determines conditional developments seeking relaxation from the provisions of an approved scheme and developments from areas, which are suspended from the operative scheme and referred to the department for the Director's determination.

All municipal councils in Fiji have an approved town planning scheme to consider development except Nasinu Town Council and the extended area of Nausori Town, which are under Interim Development Control. The department processes all land and building applications from rural local authorities in Fiji including Nadi Airport area that is under Central Board of Health and the areas within the municipal councils which are under Interim Control.

#### **Building Applications**

A total of 1,239 applications were received in 2010. Out of this Development Application, 51% are in Central Division, 39 % are in Western Division, 9 % are in Northern Division and 1% in Eastern Division. The breakdown of building applications is summarized in Table 8.

Out of the 1329 building application received in 2010, 950 were approved, 85 refused and 248 were refused. The detail breakdown of building applications received and considered is shown in Table 8.

Table 8: Building Development Application: Per Use Per Division.

\$ BBS	CENTRAL	WESTERN	NORTHER N	EASTERN	TOTAL
Residential	474	331	41	0	846
Commercial	23	141	0	0	37
Industrial	16	14	2	0	32
Civic-Community	2	3	5	0	10
Special Use (Hotel & Others)	23	50	7	23	103
Open Space	6	6	2	0	14
Agriculture	22	17	5	0	44
Subsistence/Agriculture	35	17	5	0	14
Road	13	21	7	0	39
Other Uses	11	12	7	0	30
TOTAL	625	485	106	23	1239

Table 9: Decisions on Building Development Applications \Received &

Considered in 20100					
ACTIVITY	Central	Western	Northern	Eastern	Total
Consented to subject to condition	332	370	37	11	950
Refused	65	19	1	0	85
Deferred	160	51	28	9	248
Source: DTCP	[2010]	•	•		•

#### **INFORMATION SYSTEM**

The Geographical Information System Division managed to complete the Internal data-base registry for each section, all officers having equipped with a computer was achieved by mid-year and enabled all to have access to govnet account and carry out on-going training to officiently produce maps and plans professionally.

DTCP Development Application Status Tracking System and DTCP Website are currently in progress and should be finalized for adoption and use by the end of first quarter of 2010. Furthermore the Geographical Information System is tasked to produce of town planning schemes, local area advisory plans, center plans etc. through GIS applications and further on-going training for its technical staff.

### AWARENESS, ADVOCACY & TRAINING

The Department of Town and Country Planning Training and Awareness Programs was two-fold with the notion for capacity building and networking to improve the department's service delivery as it is continually subjected to public scrutiny. The purpose of the awareness programs is to increase greater understanding on town planning in Fiji with respect to themes at conferences and seminar requiring the department's contribution. At the pre-employmententry level, participation was to advocate demand in the interest in the field of planning given the very low level of professional planners in the country.

3	MapInfo & GIS Application	Every Monday afternoon from January-April
DTCP IN-	Processing & Assessment skills and specific topics on internal operations	Every Friday afternoon from February-August
Į Š	PSC Civil Service Procedures, Regulation and Decrees	
PARTNERS,	Delegation of Powers of the Director on Minor Relaxation and Conditional Development	5 2-day workshop with all municipal councils (under same Special Administrator) having Approved Town Planning Scheme from June- July
DTCP AND PA STAKEHOLDERS	DTCP and the Environment Management Act-EIA Process	Contributor/Speaker to DOE's workshop in July
KEHO	Development Application Submission Policy	Professionals and consultants in November
STA	Stakeholder/Referral Agency on Process and Timelines	All stakeholder/referral agency in November
5	Town Planning Approval Process in Community- based Tourism	Tikina of Beqa Meeting in April Northern Tourism Conference in Savusavu - September
OVOCA	Strategic Planning of Kioa Island [PM Initiative] – Phase I.	Kioa Island - September
PLANNING ADVO CACY	Urban Planning & Urban Issues and FIJI Rapid Urban Profiling	FLGA Convention in December
N N	Career Expo and Employer Career-Seminar	University of the South Pacific in August September
<u>a</u>	GIS Application in DTCP	Contributor/Speaker at GIS User Conference, USP in December

#### DEPARTMENT OF HOUSING AND SQUATTER SETTLEMENTS

#### **FUNCTION**

The responsibility of Department of Housing is to formulate and implement housing policy, carry out Squatter Settlement Upgrading Project and administer and monitor Government Grants for Public and Social Housing. The key functions of DOH are:

- a. Preparation and implementation of the National Housing Policy.
- b. Facilitate for the timely provision of the Government's Grant funds to its designated implementing Agencies and monitoring to ensure services are delivered in a timely manner and as per best practice.
- c. management of the Squatter Settlement Upgrading and Resettlement Funding Projects which is mainly used for the Department's squatter settlement upgrading projects

#### **MAJOR ACHIEVEMENTS**

## Policy Leadership, Policy Advice and Secretariat Supports

The Ministry of Local Government, Urban Development, Housing and Environment have continued with the implementation of the National Housing Policy Action Plan. The Ministry had carried out eleven [11] out of the twenty four [24] activities of the Action Plan. This is equivalent to forty five [45%] percent of work. This includes.

- Appointment of the National Housing Council Secretariat.
- Preparation of Budgetary Provision for Policy Implementation.
- Appointment of the National Housing Council.
- Appointment of Housing Technical Sub Committees [HTSC] on Land, Finance, Planning and Environment and Construction and Building Technology to address the five cross cutting issues of housing
- Explore potential for donor assistance to partially meet budgetary expenses.
- Identify key stakeholders needed to support the policy process.
- Restructure Squatter Settlement Upgrading Unit with powers and resources commensurate with its new responsibilities.
- Create a facility to provide technical and financial advisory services to prospective house builders.
- Coordinate and monitor the performance of the housing sector on a regular basis
- Promote Research and training.
- Promotion of Alternative Building Technology.

#### Administration of Government Subsidy for Public and Social Housing

The Department of Housing monitors and administers Government Grants for Public and Social Housing for Housing Authority, Public Rental Board, Housing Assistance Relief Trust, Rota-homes Fiji Limited and People Community Network.

#### Government Grant to Public Rental Board Rental Assistance of 1 Million Dollars

The Department of Housing facilitated the release of \$1 million Rental Subsidy to Public Rental Board for 1,457 financially disadvantage rental customers on quarterly basis in 2010.

#### Government Grant to Housing Assistance Relief Trust of \$600,000

The Department of Housing facilitated the release of \$600,000 to Housing Assistance Relief Trust for construction of houses for 364 destitute families.

#### China Exim Bank Concessionary Loan-Housing Authority

The Government had allocated \$10 million dollars for the VAT and Customs Duties for building material bought from China. The building materials were used for the civil and building construction in Tacirua East and Nepani Stage 2 Residential Subdivisions. As of 31st December 2011, the Housing Authority had utilized \$10m. The project is expected to benefit 1,500 families or 7,500 people.

#### China Exim Bank Concessionary Loan- Public Rental Board

The Government had allocated \$6 million dollars for the VAT and Customs Duties for building material bought from China. The building material was used for the civil and building construction of Raiwai Rental Flats. As of 31st December 2010, Public Rental Board had utilized \$4m and \$16m. was un-utilized. The project is expected to benefit 205 families or 1,250 people once the construction works is completed.

#### Government Grant for Waila City Housing Project

The Government allocated \$10 million for the Waila City Housing Project. Eight million was allocated for the infrastructure development; namely the construction of regional road, realignment of the Wainibuku Water main. \$2.0 million was allocated for the Social Housing Policy to assist Housing Authority customers who are facing financial difficulty [retirees and medically sick] and have paid one and half time more their loan amount.

#### Government Grant of Ten Million Dollar; Housing Assistance Grant for First Home Owners

The Government allocated \$10 million Housing Assistance for First Home Owners. The Implementation Framework for Housing Assistance for First Home Owner was endorsed by the Housing Authority Board and was not signed by Attorney General Office. The 10 Million Housing Assistance Grant was redeployed to assist in the Western Division Flood Rehabilitation work in April 2011.

#### Management of Squatter Settlement Upgrading Projects

The Department of Housing continued with five [5] on-going and four [4] new squatter settlement upgrading projects with the total beneficiary of 2,291 households or 11, 445 people with the provisions of fully serviced residential lots and secure land tenure. Table 9 shows the ongoing and new squatter settlement upgrading projects.

Table 9: Squatter Settlement Upgrading Project [2010]

Project	Project Status/Comment
Direct beneficiary households	Approximate Cost (\$), Duration.(yrs)
Badrau (Ba) 75	Complete Construction of Sewerage Treatment Lease compilation process \$300,000 1 year
Vatoa (Narere) 105	Lease compilation and preparation of launching of the project . \$900,000 2 years
Bangladesh (Nasinu) 60	Issuance of Sixty two [62] residential leases to residents Launching of the Squatter Settlement Upgrading Projects. SIS,000 Iyear
Omkar (Narere) 73	Consultant delay in the completion of the Engineering plan for TCP 's approval. \$2.050,000 2 years
Lakena Hill 2 (Nausori) 140	Requisitions/amendments to Final LT survey documentation for resubmission to Lands Department for Final approvals. 100,000 (1)
Lagilagi (littu Estate ) Housing Project 152	Scheme Plan for the project was approved. Development of floor plan layouts for different options for various buildings was carried out – plant taken to the PCN members for comment. 1,400,000 3 years

Source: Department of Housing [2010]

#### Socioeconomic Surveys

The Department of Housing carried out seven [7] squatter settlement socio economic survey. The socio -economic survey showed that five [5] settlement to be relocated, two [2] projects to be upgraded. The Report showed that all settlements are located within peri-urban areas or city and town boundaries., 80% squatter/informal populations have access to basic utilities of either piped water and/or electricity and also with septic tank systems., garbage's is mostly burned, piled away from the settlement or on the rare occasion, buried, dwelling structures are made of corrugated iron and timber or whole wooden buildings.

Table 10 Socio Economic Surveys of Squatter Settlement

Table 10 Joto Economic Juroeys or Jquatter Jettlement					
Squatter Settlement No. of House-holds	Remarks				
Badrau (Nasinu) 45	Settlement currently been developed.				
Lakena Hiil No 2 163	Settlement currently been developed.				
Veidogo (Nasinu) 107	Squatters to be relocated				
Muanivatu (Suva)	Squatters to be relocated				
Wailea ( Suva) 300	Squatter to be relocated				
Navakai (Nadi) 150	Squatter to be relocated				
Navutu (Lautoka)	Squatter to be relocated				
765	Total				
Source: Department of	Housing [2010]	_			

#### **DEPARTMENT OF ENVIRONMENT**

#### **FUNCTION**

The Department of Environment responsibility is to formulate, coordinate and monitor the implementation of Fiji's national environmental policies, programs and legislations to ensure sustainable environment in accordance with the Ozone Depletion Substances Act 1998, Endangered and Protected Species Act 2002, Environmental Management Act 2005 and Litter Promulgation 2008.

## ENFORCEMENT OF THE ENVIRONMENT MANAGEMENT ACT

#### Policy

The National Environment Council (NEC) is established under the Act to provide policy direction to the Department and a meeting was facilitated for each quarter.

Establishment of Technical Committees under EMAct:

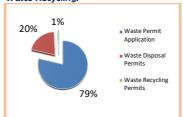
- Integrated Coastal Management (ICM) Committees mandated to provide technical advise to the National Environment Council (NEC) on matters relating to coastal environment. The committee met twice in 2010 and is mandated to formulate the ICM Plan for Fiji.
- Mangrove Management
   Committee: mandated to facilitate
   the revision of the Mangrove
   Management Plan for Fiji and to act as
   advisory body to mangrove
   management projects.
- Protected **Areas** Committee (PAC): mandated to to provide advise to the NEC on matters relating to Protected Areas. The PAC met four times in 2010 and has been instrumental in the implementation of the Program of Work on Protected Areas (POWPA). POWPA aims to establish and strengthen the financial, legislative and management capabilities for the protection of ecologically important areas in Fiji;
- National Biodiversity strategy and Action Plan (NB\$AP)

  Committee: provide policy and technical advise on matters relating to Fiji's compliance to the CBD. The committee met four times in 2010; and
- Wetland; National Steering
  Committee is responsible for the implementation of donor funded project for the National Ramsar Site, the Upper Navua Conservation Area which was designated under the Ramsar Convention. The committee provides support for the protection of Fiji's wetland areas. The committee met only once in 2010.

## Waste Management and Pollution Control

Majority of the applications were facilitated for Waste Disposal Permit and Waste Recycling Permit under the following categories: Solid Waste, Liquid

Waste, Livestock, Air Pollution and Hazardous Waste Endorsement, Batteries Handling, Waste Transport, Waste Recycling.



#### Non Compliance Campaign

2548 Non-Compliance notices were issued during Compliance Operations for the Western Region -Nadi, Lautoka, Ba and Northern Region - Labasa. Savusavu.



Non-Compliance Operation at Lautoka.

#### **Environment Impact Assessment**

The Approved Major Development Application EIA Report includes Waila City Housing Project, Rewa River Dredging, Lami Rubbish Dump Rehabilitation Project and Gulf Investment Resort Development.

EIA Process	No.
Applications	97
Processed and	84
inspected	
EIA Report processed	79
Improvement and	3
stop work notice	
Registration of EIA	24
Consultant	
C DOF (0040)	

Source: DOE (2010]

## ENFORCEMENT OF THE OZONE DEPLETING \$UB\$TANCE\$ ACT 1998

The ODS implemented the amendment to the Ozone Depleting Substance Act, hosted a regional workshops on Ozone Officers Pacific Island Countries (PIC) network,

Administered the institutional strengthening, Methyl Bromide Project and Hydro-chloroflurocarbon Phase out Management Plan Project.

Distributed 9 sets of Refrigeration recovery equipment around Fiji and implemented the phasing out of Chlorofluorocarbons (CFCs) in compliance with the Vienna Convention, Montreal Protocol; and the ODS Act 1998 and Regulations 2010.

#### **ODS Permits**

Licensing and Permit	New License application	74
System	Renewal of License	264
	New Permit to store application	37
	Renewal of permit to store	158
	Permit to import	42
Inspections	Facility	192
	Spot	12
	Vehicle	630
	Vessel	7

Source: DOE (2010]

## ENFORCEMENT OF THE ENDANGERED AND PROTECTED SPECIES ACT 2002

#### **Policy**

Fiji CITES Management Authority (FCMA) established under the Endangered and Protected Species (EPS) Act 2002 approved the commencement of the following.

- Gazettal of the 2010 national export quota for CITES listed species;
- the review of specific provision under the EPS Act;
- Fiji's position to the CITES 15th Conference of the Parties held in Doha in March;
- the establishment of the CITES Trust Fund under the EMA Trust Fund; and
- the introduction of Non-Detrimental Finding (NDF) Guidelines for traded species in Fiji.

Establish NBSAP steering committee to prepare the Implementation and Monitoring Framework for 2010-2014 and Action Plan for 2010. Participated in the CBD 10th Conference of the Parties (COP10) held in Nagoya, Japan. Priorities include Species Conservation, Forest Conversions, invasive species, Coastal Management and Inshore Fisheries.

Draft report and Coral Triangle Initiative. More importantly, managed the Global Environment Fund project on Program of Work on Protected Areas (POWPA) and also access to funds to building DOE's Clearing House Mechanism for the NBSAP and establishment of an Access Benefit Sharing Core group

Participated in the formulation of the Regional Wetlands Action Plan 2010-2013 for the Pacific Region. The Action Plan highlights regional priorities, strategies and supporting mechanism for guidance to national implementation of wetlands programs.

#### Registration

41 traders are registered under CITES to trade in timber species.

9 companies were newly registered while 52 renewed their annual registration certificates trading with species/commodities listed under the EPS Act.

Traders	# Registered
Aquarium companies	5
(Pawnshops)	12
Logging Companies	18
Handicraft Centers	0
Timber Yards	0
Retailers	23
captive breeders	2
others (oil distil)	1

Source: DOE (2010]

#### **CITES Permits**

Trade			
	Export Permits	Import Permits	Re-export Permits
Hard coral and Live Rock	443	1	3
Tabua	138	6	-
Others	-	-	-
Total	581	7	3

Source: DOE (2010]

#### **AWARENESS**

#### **Environment Week Celebration**

The Environment Week 2010 with the theme: "STOP POLLUTION": SAVE OUR PLANTS AND ANIMALS" were celebrated in the Western and Northern Divisions with the main centre of celebrations was in Suva City. The campaign targeted the industries, developers, and the general public with emphasis mainly on the requirements under the Environment Management Act 2005.



Environment Week Celebration at Sukuna Park

Celebated the International Year of Biodiversity, Customs Day, World Wetland Day, Civil Service Excellence Week, Ozone Day, USP Open Day, World Maritime Day, Arbor Day and Earth Hour.

15 seconds television spot was aired on Fiji One targeted at the general public and in particular commercial traders. The TV commercial highlighted the registration requirements under the EPS Act and the penalties for non-compliance.

Developm,ent of a draft Communication Strategy for the effective and coordinated awarenss programme.

Awareness on biodiversity by painting on Tebera bus that was launched by the Minister. Mr. Samuela Saumatua.



Environment Awarenesss on Tebera Bus

#### Resource Centre

The information Centre stores more than 20,000 records of environment reports and provides services to the public during office hours.

The following is an indication of the number of requests received by our information centre.

Medium Used	Number
Written Requests	8
Library Users	62
Electronic mail	40
Verbal requests	30
Source: DOE (2010]	

#### **TRAINING**

#### **Technical Training**

	3	
Programme	No. of Officers	
	Trained	
Good	138	
Refrigerators		
Training		
programme		

#### Training of Enforcement Officers

CITES enforcement training was undertaken for Border enforcement officers, Quarantine officers, Customs Officers, and government enforcement officers.

Programme	No. of Officers Trained
ODS	44
DOE Inspectors	10

Source: DOE (2009)

#### **HIGHLIGHTS**

## Review of the Natural Resource Inventory (NRI)

Completion of Natural Resource Inventory (NRI). The NRI is a valuable resource for government's planning process in particular sectors of the government to enable government plan future utilization of resources and facilitate the department of Environment's policy formulation for the government.

### Waste Management and Pollution Control

1.	UNDP	funded	CDL	Project:
	Establish	ment	of	Project
	Manage	ment	Unit	(PMU);

Establishment of CDL Steering Committee;Establishment of network for setup of CDL mechanisms

EU funded Lami Dump
 Rehabilitation Project: Recruitment of
 BW Holdings for rehabilitation works
 Supervisionof rehabilitation works by
 HYDEA (International Company).



Lami Rehabilitation work.

## 3. <u>JICA Technical Cooperation for</u> <u>Waste Minimization and</u> <u>Recycling Promotion Project</u>:

- 3R promotion web site production
- Procurement of multi-purpose truck for Pilot Site, Nadi
- Expansion of 3R promotion at Lautoka city and Nadi town
- Establishment of recyclable collection system in the commercial area
- Development of 3R Action Plan

## 4. J-PRISM — Japanese Technical Corporation for Promotion of Regional Initiative on Solid Waste Management in Pacific Island Countries

 Official Signing for Commencement of Regional Project (5 Years). The project is planned for implementation to all western municipal councils and other councils in the country.



P\$ LGUDHE and JICA Resident Representative — signing of the 5 years JPRISM Project.

- 5. Naboro Landfill Operations:
  Relocation of weighbridge;
  Completion of construction of
  phase1bii;Completion of Tender
  Process for new operation contract.
- 6. <u>Litter Decree:</u> Gazetting of Litter Decree Amendment 2010; Setting of Court Hearing Dates for Litter Offences.

#### **CORPORATE SERVICES DIVISION**

#### **FUNCTION**

The Ministry for Local Government, Urban Development, Housing and Environment Corporate Services Division is responsible for human resource management and financial support services.

#### **Human Resource Division**

The Human Resource Division is responsible for processing appointments, leave and leave allowance, manage and submit disciplinary cases to PSC, management of registry, in service training, executive support and control of media and communication services.

#### **Major Achievements**

In 2010, the Human Resource Division concentrated on serving the public, keeping proper management of financial asset and human resource.

It also ensured that all needs of professional staff were met. The Division facilitated professional staff in organizing of meetings, delivering of mails, providing logistic support and administrative arrangement such as booking of venue, vehicles and other travel arrangements. The division ensured that accurate information and advice was given to the Permanent Secretary. All the Temporary and Acting appointments were extended after seeking approval from PSC.

The Account Section consistently met its deadline and targeted output for the year in contributing towards the Ministry achievement. Proper accountability was ensured as reflected in the Auditor Financial Statement for 2010.

For transparency and accountability, the Division assesses the number of audit queries and disciplinary cases, processing timelines and financial reporting; and OHS & General Workforce complaints

#### Staff Establishment

The Ministry's staff establishment as at 31st December 2010 is shown in Table 13 below:-Table 13: Minist

Department	Established	Un-established
Corporate Services Division	14	4
Local Government	4	1
Town and Country Planning	30	2
Housing	11	1
Environment	18	2
Local Government Project Post	2	0

te: MLG,UD,H&E[ 2010]

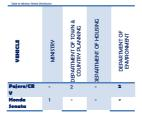
#### Asset Management

The Ministry occupies three floors of the Fiji Football Association House situated at 4 Gladstone Road, Suva and one Floor at 90 PD Patel Building, Raojibhai Patel Street, Suva as follows:

- First Floor Department of Town & Country Planning
- Second Floor Deputy Secretary's office, Department of Housing, Administration and Accounts Section
- Third Floor Minister's Office. Permanent Secretary's Office and Department of Local Government
- Level 1, Raojibhai Patel Building -Department of Environment

#### Vehicle

The Ministry has a total of ten [10] vehicles and breakdown is shown in Table 14.



Toyota Corolla	1	-	-	1
Daihatsu	-	-	1	-
Hyundai	-	-	1	•
Twin Cab	-	-	-	1

#### Training / Workshops

The following number of staffs was trained in each Department:-

Table 15: Ministry's Training/Workshop

Training	Overseas	Local
Corporate Services	1	4
Local Government	0	4
Housing	4	0
Town & Country Planning	6	1
Environment	27	5

ter MLG.UD.H&E[ 2010]

#### FINANCE SECTION

The Ministry's Finance Section is responsible for the preparation of budget, payment of salaries and wage, payments of accounts and claims, ensure internal & external audits are conducted, maintenance of the Ministry's ledger accounts, financial statements and reports, ensure that accurate financial records are maintained at all times, ensure cash flow statements are produced on monthly basis, allocation of approved funds to vote controllers, monitor and control expenditures in compliance with approved financial regulations and instructions and preparation of timely Annual budget and Capital projects.

#### **Major Achievements**

The Ministry's Finance Section produced the New Financial Management Information System (FMIS) and trained accounting staff trained to use FMIS, timely production of financial reports on monthly, quarterly and annual budget and capital projects to Ministry of Finance.





#### REPUBLIC OF THE FIJI ISLANDS OFFICE OF THE AUDITOR GENERAL



8° Floor, Ratu Sukuna House, MacArthur Street, P. O. Box 2214, Government Buildings, Suva, Fiji Islanda,

Telephone: (679) 330 9032 Fax: (679) 330 3812 Email: info@suditorgeneral.gov.fj Website: http://www.osg.gov.fj



ACCOUNTABILITY IN THE PUBLIC SERVICE SECTOR THROUGH QUALITY AUDIT SERVICES

File: 625

8 June 2011

Colonel Samuela Saumatua The Minister for Local Government, Urban Development, Housing & Environment FFA Building SUVA

Dear Colonel Saumatua

AUDITED AGENCY FINANCIAL STATEMENTS – MINISTRY OF LOCAL GOVERNMENT, URBAN DEVELOPMENT, HOUSING & ENVIRONMENT FOR THE YEAR ENDED 31 DECEMBER 2010

Audited Financial Statements for the Ministry of Ministry of Local Government, Urban Development, Housing and Environment for the year ended 31 December 2010 together with my audit report on them are enclosed.

Particulars of errors and omissions arising from the audit have been forwarded to management for their action.

Yours sincerely

7 Bolo

Tevita Bolanavanua

AUDITOR-GENERAL

cc.

Ms. Taina Tagicakibau, The Permanent Secretary for Local Government, Urban Development, Housing and Environment

Encl.

## FINANCIAL STATEMENT FOR THE YEAR ENDED 31 DECEMBER 2010

#### FINANCIAL STATEMENTS FOR THE YEAR ENDED 31 DECEMBER 2010

#### TABLE OF CONTENTS

INDEPENDENT AUDIT REPORT	3
MANAGEMENT CERTIFICATE	5
STATEMENT OF RECEIPTS AND EXPENDITURE	6
APPRORIATION STATEMENT	7
STATEMENT OF LOSSES	8
TRUST ACCOUNT STATEMENT OF RECEIPTS AND PAYMENTS	9
NOTES TO AND FORMING PART OF THE FINANCIAL STATEMENTS	10
DISCLAIMER ON ADDITIONAL FINANCIAL INFORMATION	13

#### REPUBLIC OF THE FIJI ISLANDS OFFICE OF THE AUDITOR GENERAL



8° Floor, Ratu Sakuna House, MacArthur Street, P. O. Box 2214, Government Buildings, Suva, Fiji Islands,

Telephone: (679) 330 9032 Fax: (679) 330 3812 Email: info@gudtorpeneral.gov ( Website: http://www.oag.gov.f)



ACCOUNTABILITY IN THE PUBLIC SERVICE SECTOR THROUGH QUALITY AUDIT SERVICES

#### INDEPENDENT AUDIT REPORT

## To the Minister for Local Government, Urban Development, Housing and Environment

I have audited the special purpose financial statements which have been prepared under the cash basis of accounting and notes thereon of the Ministry of Local Government, Urban Development, Housing and Environment for the year ended 31 December 2010, as set out on pages 6 to 12. The financial statements comprise the following:

- Statement of Receipts and Expenditures;
- (ii) Appropriation Statement; and
- (iii) Statement of Losses;
- (iv) Trust Account Statement of Receipts and Payments

The Ministry of Local Government, Urban Development, Housing and Environment is responsible for the preparation and presentation of the special purpose financial statements and the information contained therein. I have conducted an independent audit of these special purpose financial statements in order to express an opinion on them to the Minister.

My audit was conducted in accordance with the Fiji Standards on Auditing to provide reasonable assurance as to whether the special purpose financial statements are free of material misstatements. My audit procedures included examination, on a test basis, of evidence supporting the amounts and other disclosures in the special purpose financial statements and evaluation of accounting policies. These procedures have been undertaken to form an opinion as to whether, in all material respects, the special purpose financial statements are fairly stated and in accordance with government policies in Note 2, the Audit Act and the Financial Management Act, so as to present a view which is consistent with my understanding of the financial performance of the Ministry of Local Government, Urban Development, Housing and Environment for the year ended 31 December 2010.

The audit opinion expressed in this report has been formed on the above basis.

#### Qualification

The Department of Environment's Trust Fund Account balance of \$644,907 in the general ledger do not reconcile to the bank balance of \$1,220,948. The Trust Fund account balance maybe understated by \$576,041. As a result, I am unable to satisfy myself if the Trust Fund balance is fairly stated.

#### Qualified Audit Opinion

In my opinion, except for the matter referred to in the qualification paragraph, the financial statements present fairly, in accordance with the accounting policies stated in Note 2, the financial performance of the Ministry of Local Government, Urban Development, Housing and Environment for the year ended 31 December 2010.

Without further qualifying my opinion, attention is drawn to the following matter:

A variance of \$44,376.56 exists in the Drawings Accounts between the Ministry's record and the FMIS.

766

Tevita Bolanavanua AUDITOR GENERAL

8 June 2011



#### MANAGEMENT CERTIFICATE

#### FOR THE YEAR ENDED 31 DECEMBER 2010

We certify that these financial statements:

- (a) Fairly reflect the financial operations and performance of the Ministry of Local Government, Urban Development, Housing and Environment and its financial position for the year ended 31 December 2010; and
- (b) have been prepared in accordance with the requirements of the Financial Management Act 2004 and the Finance Instructions 2010.

Ms. Taina Tagicakibau

Permanent Secretary

Date: 3/6/2011

Mr. Malakai Sosiceni

Senior Accounts Officer

Date: 3/6/2011

#### STATEMENT OF RECEIPTS AND EXPENDITURE FOR THE YEAR ENDED 31 DECEMBER 2010

	Notes	2010	2000
	Notes	2010 S	2009 S
RECEIPTS			
State Revenue			
Operating Revenue: indirect Taxes		***	6,070
Town and Country Planning Fees		92,487	96,560
Commission		1,684	3,673
Total State Revenue	3 (a)	94,171	106,303
Agency Revenue			
Miscellaneous Revenue		72,427	11,819
Total Agency Revenue	3 (b)	72,427	11,819
TOTAL RECEIPTS		166,598	118,122
EXPENDITURE			
Operating Expenditure			
Established Staff	3 (c)	1,538,419	1,138,182
Unestablished Staff	3 (d)	125,645	77,026
Travel & Communication	3 (e)	167,138	102,486
Maintenance & Operations	3 (f)	238,680	123,622
Purchase of Goods & Services	3 (g)	158,744	64,221
Operating Grants & Transfers		2,201,515	2,350,000
Special Expenditure	3 (h)	1,126,049	
Total Operating Expenditure		5,556,190	3,855,537
Capital Expenditure			
Construction	3(i)	2,284,347	1,235,346
Purchases	3(j)	227,327	28,016
Grants & Operations		1,650,000	1,573,710
Total Capital Expenditure		4,161,674	2,837,072
Value Added Tax	3(k)	518,387	191,131
TOTAL EXPENDITURE		10,236,251	6,883,740

NOTES TO AND FORMING PART OF THE FINANCIAL STATEMENTS (continued...) FOR THE YEAR ENDED 31 DECEMBER 2010

#### (d) Revenue Recognition

Revenue is recognised when actual cash are received by the Ministry.

#### NOTE 3: SIGNIFICANT VARIATIONS

- a) The State Revenue decreased by \$12,132 or 11% in 2010 compared to 2009 due to general decline in developments around the Country and reduction in indirect taxes revenue.
- b) The Miscellaneous Revenue increased by \$60,608 or 513% in 2010 compared to 2009 was due to revenue collected by the Department of Environment including fees derived from providing Tabua permits and renewal of registration under EPS (trade of timber).
- c) The Established Staff costs increased by \$400,237 or 35% in 2010 compared to 2009. This was mainly due Department of Environment in the Ministry's portfolio and vacancies filled during the year.
- d) The Unestablished staff costs increased by \$48,619 or 63% in 2010 compared to 2009 due to the inclusion of Department of Environment in the Ministry's portfolio.
- e) The Travel and Communication costs increased by \$64,652 or 63% in 2010 compared to 2009 due to the inclusion of Department of Environment in the Ministry's portfolio.
- f) The Maintenance and operations costs increased by \$115,058 or 93% in 2010 compared to 2009 due to the inclusion of Department of Environment in the Ministry's portfolio.
- g) The Purchase of Goods and Services increased by \$94,523 or 147% in 2010 compared to 2009 due to the inclusion of Department of Environment in the Ministry's portfolio and payment of Project Officers' wages.
- h) The Special Expenditure increased by \$1,126,049 in 2010 compared to 2009. This was mainly due to the inclusion of Department of Environment in the Ministry's portfolio plus payment of personal emoluments to Special Administrators and Project Officers.
- The Capital Construction increased by \$1,049,001 or 85% in 2010 compared to 2009 was due to the Naboro Landfill phase 2 and squatter resettlement costs.
- j) The Capital Purchases increased by \$199,311 to 711% in 2010 compared to 2009 due to purchase of fire hydrants for National Fire Authority.

NOTES TO AND FORMING PART OF THE FINANCIAL STATEMENTS (continued...) FOR THE YEAR ENDED 31 DECEMBER 2010

k) The Value Added Tax increased by \$327,256 or 171% in 2010 compared to 2009 due to the inclusion of Department of Environment in the Ministry's portfolio.

## DISCLAIMER ON ADDITIONAL FINANCIAL INFORMATION FOR THE YEAR ENDED 31 DECEMBER 2010

The additional financial information, being the attached Statements of Output Costs has been compiled by the Ministry of Local Government, Urban Development, Housing and Environment

To the extent, permitted by law, the Office of the Auditor General will not accept liability for any loss or damage, which any person, other than the Ministry of Local Government, Urban Development, Housing and Environment may suffer arising from any negligence on our part. No person should rely on the additional financial information without having an audit or review conducted.

STATEMENT OF OUTPUT COSTS - PORTFOLIO LEADERSHIP, POLICY ADVICE & SECRETARIAT SUPPORT FOR THE YEAR ENDED 31 DECEMBER 2010

	Notes	2010	2009
EXPENDITURE		s	\$
Operating Costs			
Established Staff		451,586	363,437
Unestablished Staff		53,438	38,686
Travel & Communication		60,916	52,478
Maintenance & Operations		72,460	53,793
Purchase of Goods & Services		13,915	13,781
Operating Grants & Transfers			***
Special Expenditure			
Total Operating Costs		652,315	522,175
Capital Costs			
Construction			
Purchases			
Grants & Transfers			
Total Capital Costs			
Value Added Tax		18,328	13,659
TOTAL COSTS		670,643	535,834

STATEMENT OF OUTPUT COSTS – DELIVERING AN IMPOVED SYSTEM OF LOCAL GOVERNMENT FOR THE YEAR ENDED 31 DECEMBER 2010

	Notes	2010	2009
EXPENDITURE		\$	\$
Operating Costs			
Established Staff		105,736	90.065
Unestablished Staff		9,101	99,065
Travel & Communication		4,392	9,187
Maintenance & Operations		3,640	3,676
Purchase of Goods & Services		19,943	283
Operating Grants & Transfers		17,743	15,743
Special Expenditure		444,711	1,600,000
Total Operating Costs		587,523	1,727,954
Capital Costs			
Construction			
Purchases		200,000	
Grants & Transfers		1,000,000	EPO PAO
Total Capital Costs	_	1,200,000	573,710
	_	1,200,000	573,710
Value Added Tax		85,668	2,427
TOTAL COSTS		1,873,191	2,304,091

STATEMENT OF OUTPUT COSTS - LICENSING, COMPLIANCE & MONITORING - URBAN & REGIONAL PLANNING FOR THE YEAR ENDED 31 DECEMBER 2010

	Notes	2010	2009
EXPENDITURE		\$	\$
Operating Costs			
Established Staff		464,390	560,745
Unestablished Staff		21,769	19,398
Travel & Communication		41,067	28,590
Maintenance & Operations		68,046	45,416
Purchase of Goods & Services		11,658	12,156
Operating Grants & Transfers			12,130
Special Expenditure		80,121	
Total Operating Costs		687,051	666,305
Capital Costs			
Construction			
Purchases		27,327	28,016
Grants & Transfers			
Total Capital Costs	_	27,327	28,016
Value Added Tax	_	28,162	13,527
TOTAL COSTS		742,540	707,848

STATEMENT OF OUTPUT COSTS - HOUSING SQUATTER UPGRADING & MANAGEMENT FOR THE YEAR ENDED 31 DECEMBER 2010

	Notes 201	200)
EXPENDITURE	s	\$
Operating Costs		
Established Staff	123	3,586 114,935
Unestablished Staff	9	9,600 9,755
Travel & Communication	26	5,217 17,743
Maintenance & Operations	39	),045 24,129
Purchase of Goods & Services	21	,457 22,541
Operating Grants & Transfers	938	3,128 750,000
Special Expenditure		
Total Operating Costs	1,158	,033 939,103
Capital Costs		
Construction	1,484	,347 1,235,346
Purchases		
Grants & Transfers	650	,000 1,000,000
Total Capital Costs	2,134	-,,
Value Added Tax	198	.835 161,518
TOTAL COSTS	3,491	,215 3,335,967

## STATEMENT OF OUTPUT COSTS - ENVIRONMENT MANAGEMENT UNIT FOR THE YEAR ENDED 31 DECEMBER 2010

	Notes	2010	2009
EXPENDITURE		\$	\$
Operating Costs			
Established Staff		393,121	*
Unestablished Staff		31,737	
Travel & Communication		34,545	
Maintenance & Operations		55,489	
Purchase of Goods & Services		91,772	
Operating Grants & Transfers		1,263,387	
Special Expenditure		601,217	
Total Operating Costs		2,471,268	
Capital Costs			
Construction		800,000	
Purchases			
Grants & Transfers			
Total Capital Costs		800,000	
Value Added Tax		187,394	
TOTAL COSTS		3,458,662	

<sup>\*</sup> The Department of Environment was under the ambit of Ministry of Lands and Mineral Resources in 2009.

## **OUR CONTACTS**

OFFICE	LOCATION	CONTACT DETAILS
Ministry Headquarters	Po Box 2131 GOVT Building, Suva 3 <sup>rd</sup> Floor, FFA Building, Gladstone Street, Suva	Telephone No. 3304364 Fax: 3303515 Email: sbaleikanacea@govnet.gov.fj
Department of Local Government	Po Box 2131 GOVT Building, Suva 3 <sup>rd</sup> Floor, FFA Building, Gladstone Street, Suva	Telephone: 3304364 Fax: 3311051 Email: jrakuita@govnet.gov.fj
Department of Housing	Po Box 2131 GOVT Building, Suva 2nd Floor, FFA Building, Gladstone Street, Suva	Telephone: 3304364 Fax: 3100189 Email: kolinio.bola@govnet.gov.fj
Department of Town and Country Planning	Po Box 2350, GOVT Building, Suva 1 <sup>st</sup> Floor, FFA Building, Gladstone Street, Suva	Telephone: 3305336 Fax: 3312679 Email: loasana.rokotuibau@govnet.gov.fj
Department of Environment	Po Box 2109, GOVT Building, Suva Raojibhai Patel Street, Suva	Telephone: 3311699 Fax: 3312879 Email: jdavetanivalu@environment.gov.fj
Divisional Office Western	Po Box 701, Lautoka  Commissioner Western  Office, Lautoka	Telephone: 6645055 Fax: 6645055 Email: senivasa.waqairamasi@environment.gov.fj
Divisional Office Northern	Po Box 46, Labasa Macuata Building, Labasa	Telephone: 8818015 FAX: 8818016 Email: senimili.nakora@environment.gov.fj